

Greater Las Vegas Association of REALTORS® November 2016 Statistics



	Single Family Residential Units				Condo/Townhouse Units				
		Nov 16	Change from	Change from		Nov 16	Change from	Change from	
AVAILABILITY AT END OF PERIOD		NOV 16	Oct 16	Nov 15		NOV 16	Oct 16	Nov 15	
# of available units listed		11,807	-4.1%	-10.3%		2,119	-3.8%	-37.5%	
Median list price of available units	\$	268,990	-0.2%	+12.1%		117,900	+0.3%	-7.2%	
Average list price of available units	\$	386,316	-1.1%	+9.7%		139,320	+0.2%	-40.9%	
	-11								
ANAU ARU ITY AT END OF REPIOR		Nov 16		Change from		Nov 16	Change from	Change from	
*AVAILABILITY AT END OF PERIOD	4		Oct 16	Nov 15			Oct 16	Nov 15	
# of available units listed w/o offers	4	6,786	-4.2%	-12.7%	_	1,036	-8.5%	-54.6%	
Median list price of available units w/o offers	\$	306,600	+0.0%	+13.6%		120,500	+0.7%		
Average list price of available units w/o offers	\$	473,368	-0.8%	+12.3%	\$	153,792	+2.5%	-43.5%	
	1		0	0			Observe for a	0	
NEW LISTINGS THIS PERIOD		Nov 16	Oct 16	Change from Nov 15		Nov 16	Change from Oct 16	Change from Nov 15	
# of new listings	-	2,842	-14.9%	+6.4%		598	-15.8%		
Median price of new listings	\$	250,000	-3.7%	+4.6%	_	119,950	-4.0%		
Average price of new listings	\$	309,385	-7.0%			133,613	-5.4%		
		•			<u> </u>	,			
		Nov 16	Change from	Change from		Nov 16	Change from	Change from	
UNITS SOLD THIS PERIOD		NOV 16	Oct 16	Nov 15		NOV 16	Oct 16	Nov 15	
# of units sold		2,595	-1.0%	+31.5%		578	+1.2%	+14.9%	
Median price of units sold	\$	240,000	+3.4%	+9.1%	\$	118,950	+1.7%	+2.5%	
Average price of units sold	\$	277,636	+3.8%	+3.3%	\$	133,132	+3.7%	-17.3%	
TIME ON MARKET FOR UNITS SOLD THIS PERIOD		Nov 16	Oct 16	Nov 15		Nov 16	Oct 16	Nov 16	
0-30 days		54.1%	54.9%	46.5%		60.4%	58.7%	46.5%	
31-60 days		20.2%	20.3%	21.7%		19.4%	17.5%	17.7%	
61-90 days		10.4%	10.6%	11.6%		8.5%	8.2%	10.7%	
91-120 days		6.5%	6.0%	6.5%		2.6%	5.8%	6.8%	
121+ days		8.7%	8.3%	13.7%		9.2%	9.8%	18.3%	
		-				-			
TOTAL HOME SALES DOLLAR VALUE FOR		Nov 16	Change from	Change from		Nov 16	Change from	Change from	
UNITS SOLD THIS PERIOD			Oct 16	Nov 15			Oct 16	Nov 15	
	\$	720,465,947	+2.7%	+35.9%	\$	76,950,349	+5.0%	-5.0%	

^{*}This category reflects the existing market availability of listings without pending or contingent offers.

Source: Greater Las Vegas Association of REALTORS®

For media inquiries, please call George McCabe, with B&P Public Relations, at (702) 325-7358.



р



Greater Las Vegas Association of REALTORS® November 2016 Statistics

Sold Units Statistics by Area (see map)

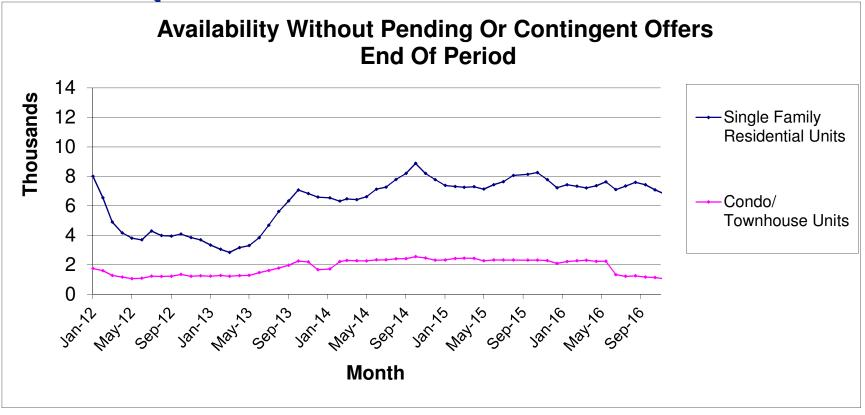
	Single Fa	mily Residentia		Condo/Townhouse Units			
Area	# of units sold	Median Sold Price	Average Sold Price	# of units sold	Median Sold Price	Average Sold Price	
101 - North	40	\$137,500		1	\$79,719	\$79,719	
102 - North	164	\$257,500	\$278,165	4	\$139,950	\$153,475	
103 - North	297	\$208,000	\$223,377	23	\$123,000	\$121,243	
201 - East	46	\$120,000	\$113,401	3	\$44,000	\$48,267	
202 - East	44	\$147,000	\$145,331	22	\$65,500	\$71,227	
203 - East	50	\$182,500		12	\$77,000		
204 - East	108	\$179,000	\$186,304	18	\$76,500	\$93,294	
301 - South	49	\$159,999	\$189,430	31	\$117,500	\$113,610	
302 - South	64	\$182,500	\$205,600	42	\$74,750	\$78,354	
303 - South	130	\$259,000	\$325,609	33	\$146,000	\$146,424	
401 - North West	22	\$173,500	\$250,596	4	\$69,995	\$71,185	
402 - North West	88	\$169,050	\$174,435	29	\$79,000		
403 - North West	85	\$210,000	\$174,435	43	\$94,000	\$122,165	
404 - North West	137	\$350,000	\$402,410	38	\$227,500	\$229,771	
405 - North West	214	\$241,500	\$267,735	22	\$127,500	\$135,508	
501 - South West	47	\$225,000	\$233,271	26	\$102,750	\$103,774	
502 - South West	116	\$316,750	\$442,190	28	\$119,500	\$154,104	
503 - South West	105	\$287,500	\$323,794	66	\$118,250	\$132,092	
504 - South West	148	\$259,374	\$290,323	16	\$119,800		
505 - South West	157	\$258,435	\$309,664	9	\$179,000	\$179,310	
601 - Henderson	25	\$252,500	\$309,649	12	\$124,750	\$118,621	
602 - Henderson	82	\$283,750	\$298,534	32	\$143,750	\$150,085	
603 - Henderson	37	\$292,688	\$304,704	3	\$189,500	\$181,500	
604 - Henderson	43	\$214,000	\$222,587	1	\$91,000	\$91,000	
605 - Henderson	69	\$255,000	\$288,171	14	\$151,750	\$139,036	
606 - Henderson	149	\$340,000	\$439,042	34	\$221,450		
701 - Boulder City	13	\$220,000	\$259,535	5	\$101,900	\$119,980	
702 - Boulder City	3	\$253,000	\$312,833	4	\$204,500	\$234,100	
800 - Mesquite	-	\$0	\$0	2	\$147,750	\$147,750	
801 - Muddy River (Moapa, Glendale,							
Logandale, Overton)	9	\$232,000	\$229,594	-	\$0	\$0	
802 - Mt. Charleston/Lee Canyon	2	\$295,000	\$295,000	-	\$0	\$0	
803 - Indian Springs/Cold Creek	1	\$125,000	\$125,000	-	\$0	\$0	
804 - Mountain Springs	-	\$0	\$0	-	\$0	\$0	
805 - Blue Diamond	-	\$0	\$0	-	\$0	\$0	
806 - State Line/Jean/Goodsprings	-	\$0	\$0	-	\$0	\$0	
807 - Sandy Valley	-	\$0	\$0	-	\$0	\$0	
808 - Laughlin	1	\$239,900	\$239,900	1	\$159,000	\$159,000	
809 - Other Clark County	-	\$0	\$0	ı	\$0	\$0	
810 - Pahrump	33	\$166,000	\$188,903	i	\$0	\$0	
811 - Nye County	-	\$0	\$0	-	\$0	\$0	
812 - Lincoln County	2	\$105,750	\$105,750	ı	\$0	\$0	
813 - Other Nevada	-	\$0	\$0	i	\$0	\$0	
814 - Amargosa Valley	-	\$0	\$0	ū	\$0	\$0	
815 - Beatty	-	\$0	\$0	-	\$0		
816 - White Pine County	12	\$128,750	\$134,583	i	\$0		
817 - Searchlight	2	\$47,000	\$47,000	ū	\$0	\$0	
900 - Outside Nevada	2	\$177,000	\$177,000	-	\$0		

Source: Greater Las Vegas Association of REALTORS®

For media inquiries, please call George McCabe, B&P Public Relations, at (702) 325-7358.



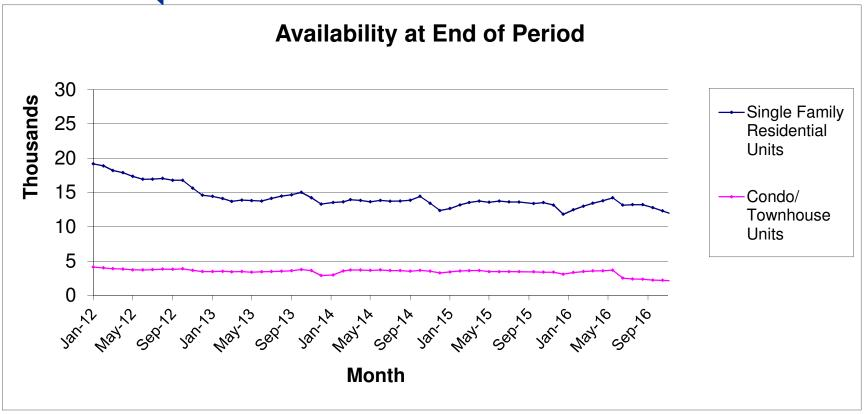




For media inquires, please call George McCabe, B&P Public Relations, at (702) 325-7358.







For media inquires, please call George McCabe, B&P Public Relations, at (702) 325-7358.



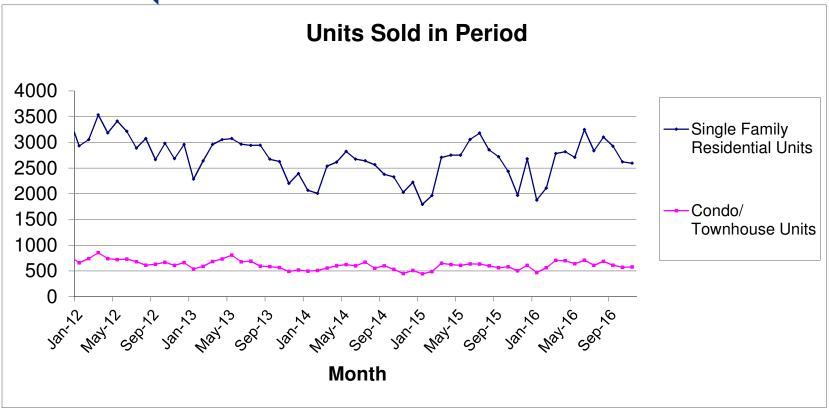




For media inquires, please call George McCabe, B&P Public Relations, at (702) 325-7358.



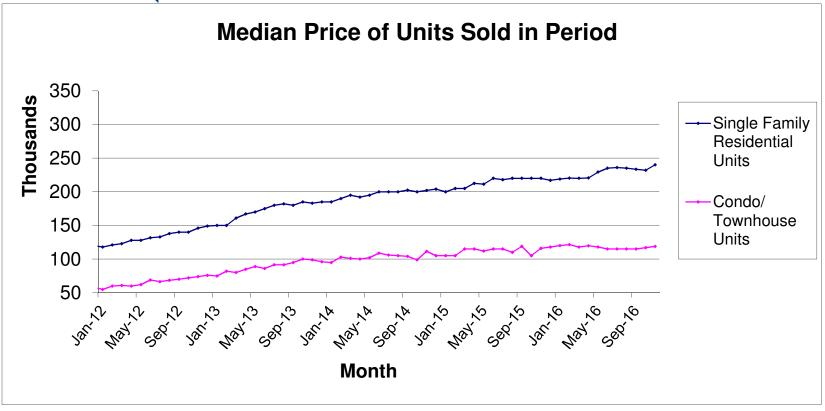




For media inquires, please call George McCabe, B&P Public Relations, at (702) 325-7358.



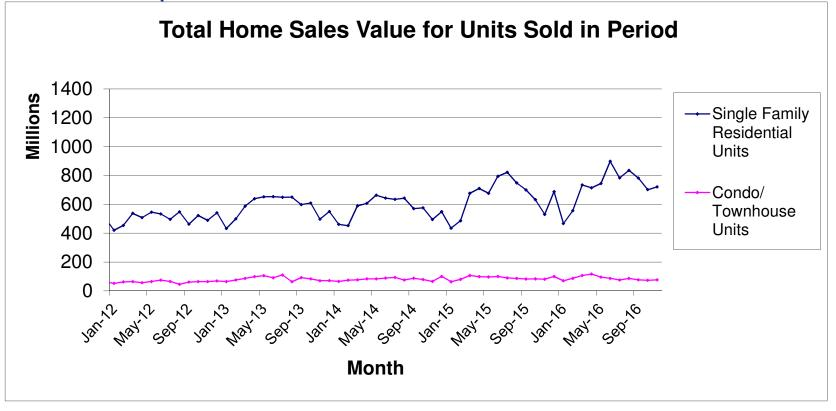




For media inquires, please call George McCabe, B&P Public Relations, at (702) 325-7358.







For media inquires, please call George McCabe, B&P Public Relations, at (702) 325-7358.