



	Single Family Residential Units				Condo/Townhouse Units			
AVAILABILITY AT END OF PERIOD		Dec 16	Nov 16	Change from Dec 15		Dec 16	Change from Nov 16	Change from Dec 15
# of available units listed		10,224	-13.4%	-13.6%		1,802	-15.0%	-41.8%
Median list price of available units	\$	269,900	+0.3%	+12.5%		117,950	+0.0%	-7.9%
Average list price of available units	\$	395,176	+2.3%	+9.9%		142,074	+2.0%	-41.8%
*AVAILABILITY AT END OF PERIOD		Dec 16	Nov 16	Change from Dec 15		Dec 16	Change from Nov 16	Change from Dec 15
# of available units listed w/o offers		<mark>5,951</mark>	-12.3%	-17.6%		910	-12.2%	-56.5%
Median list price of available units w/o offers	\$	310,000	+1.1%	+14.8%		122,900	+2.0%	-9.6%
Average list price of available units w/o offers	\$	486,238	+2.7%	+14.7%	\$	152,547	-0.8%	-46.4%
NEW LISTINGS THIS PERIOD		Dec 16	Change from Nov 16	Change from Dec 15		Dec 16	Change from Nov 16	Change from Dec 15
# of new listings		<mark>2,184</mark>	-23.2%	-4.8%		553	-7.5%	-6.3%
Median price of new listings	\$	252,950	+1.2%	+7.6%	\$	115,000	-4.1%	-11.5%
Average price of new listings	\$	321,162	+3.8%	+6.3%	\$	131,466	-1.6%	-43.2%
	1		Change from	Change from			Change from	Change from
UNITS SOLD THIS PERIOD		Dec 16	Nov 16	Dec 15		Dec 16	Nov 16	Dec 15
# of units sold		<mark>2,715</mark>	+4.6%	<mark>+1.3</mark> %		687	+18.9%	+12.4%
Median price of units sold	\$	<mark>235,000</mark>	-2.1%	+8.3%	\$	113,000	-5.0%	-4.2%
Average price of units sold	\$	273,093	-1.6%	+6.4%	\$	120,683	-9.4%	-25.7%
TIME ON MARKET FOR UNITS SOLD THIS PERIOD		Dec 16	Dec 16	Dec 15		Dec 16	Nov 16	Dec 16
0-30 days		<mark>51.5%</mark>	54.1%	44.9%		56.8%	60.4%	43.7%
31-60 days		<mark>20.2%</mark>	20.2%	19.7%		19.5%	19.4%	17.8%
61-90 days		11.6%	10.4%	15.1%		10.0%	8.5%	11.6%
91-120 days		7.1%	6.5%	7.3%		4.7%	2.6%	6.5%
121+ days		9.7%	8.7%	13.0%		9.0%	9.2%	20.3%
TOTAL HOME SALES DOLLAR VALUE FOR UNITS SOLD THIS PERIOD	\$	Dec 16 741,447,805	Change from Nov 16 +2.9%	Change from Dec 15 +7.8%		Dec 16 82,909,249	Change from Nov 16 +7.7%	Change from Dec 15 -16.5%

*This category reflects the existing market availability of listings without pending or contingent offers.

Source: Greater Las Vegas Association of REALTORS®

For media inquiries, please call George McCabe, with B&P Public Relations, at (702) 325-7358.

GLVAR



Greater Las Vegas Association of REALTORS® December 2016 Statistics

Sold Units Statistics by Area (see map)

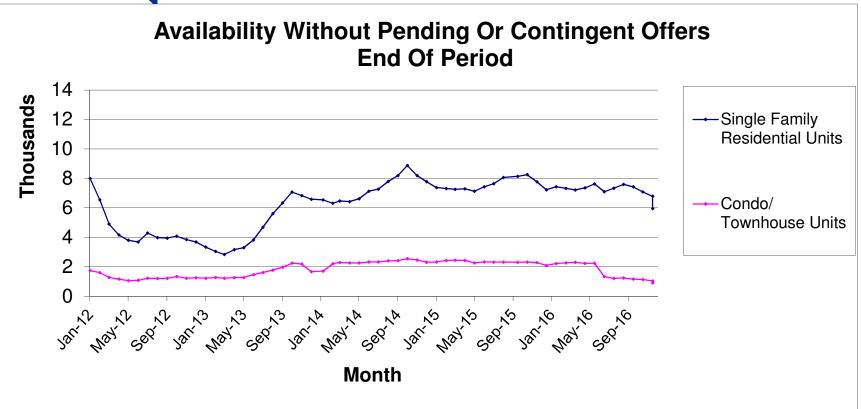
	Single Fa	mily Residentia		Condo/Townhouse Units		
	# of units sold	Median Sold	0	# of units sold	Median Sold	0
Area		Price	Price		Price	Price
101 - North	37	\$130,000	\$125,701	14	\$20,875	\$37,707
102 - North	143	\$250,000	\$279,548	10	\$126,500	
103 - North	314	\$211,500	\$221,915	32	\$107,500	\$113,878
201 - East	42	\$120,000	\$123,610	15	\$54,000	\$53,733
202 - East	69	\$150,000	\$148,924	29	\$60,000	\$65,105
203 - East	75	\$170,000	\$192,389	15	\$83,000	\$82,760
204 - East	112	\$170,000	\$183,993	21	\$82,000	\$97,752
301 - South	53	\$180,000	\$207,811	56	\$116,500	\$110,041
302 - South	76	\$180,000	\$192,777	42	\$80,000	\$83,218
303 - South	129	\$249,999	\$260,234	26	\$139,505	\$170,083
401 - North West	21	\$156,900	\$215,371	6	\$71,217	\$72,439
402 - North West	87	\$165,000	\$174,796	33	\$82,000	\$87,001
403 - North West	68	\$206,000	\$237,647	67	\$89,000	\$101,618
404 - North West	130	\$335,000	\$419,959	18	\$221,000	\$208,767
405 - North West	214	\$252,995	\$284,745	34	\$135,000	\$133,569
501 - South West	50	\$225,000	\$255,974	16	\$107,500	\$111,159
502 - South West	127	\$307,500	\$406,439	29	\$114,900	\$150,576
503 - South West	128	\$267,260	\$297,430	73	\$120,000	\$131,737
504 - South West	162	\$235,000	\$272,190	23	\$130,000	\$129,421
505 - South West	148	\$277,000	\$340,598	8	\$182,000	\$175,675
601 - Henderson	30	\$230,500	\$253,788	24	\$132,962	\$143,289
602 - Henderson	78	\$274,000	\$292,555	37	\$150,000	\$148,738
603 - Henderson	38	\$284,293	\$320,358	9	\$117,900	\$126,878
604 - Henderson	44	\$218,800	\$230,821	2	\$126,250	\$126,250
605 - Henderson	69	\$265,000	\$281,783	10	\$107,000	\$124,744
606 - Henderson	189	\$351,440	\$415,842	32	\$198,751	\$188,582
701 - Boulder City	18	\$269,900	\$340,386	2	\$156,500	\$156,500
702 - Boulder City		\$0	\$0	2	\$181,500	\$181,500
800 - Mesquite	4	\$200,495	\$211,357	2	\$127,825	\$127,825
801 - Muddy River (Moapa, Glendale,		φ200,400	φ211,007	£	ψ127,025	ψ127,020
Logandale, Overton)	4	\$191,900	\$252,950	_	\$0	\$0
802 - Mt. Charleston/Lee Canyon	2	\$356,500	\$356,500	-	\$0 \$0	\$0
803 - Indian Springs/Cold Creek		\$0 \$0	\$000,000	-	\$0	\$0
804 - Mountain Springs	-	\$0	\$0 \$0	-	\$0	\$0
805 - Blue Diamond	-	\$0	\$0 \$0	-	\$0 \$0	\$0 \$0
806 - State Line/Jean/Goodsprings	-	\$0	\$0 \$0		\$0 \$0	\$0 \$0
807 - Sandy Valley	1	\$130,000	\$130,000	-	\$0	\$0
808 - Laughlin	1	\$125,000	\$125,000		\$0	\$0 \$0
809 - Other Clark County	-	\$0	\$123,000	-	\$0 \$0	\$0
810 - Pahrump	38	\$187,750	\$185,388		\$0 \$0	\$0 \$0
811 - Nye County	1	\$8,500	\$8,500	-	\$0 \$0	\$0
812 - Lincoln County	2	\$202,500	\$8,500	-	\$0 \$0	\$0 \$0
812 - Lincoln County 813 - Other Nevada		\$202,500	\$202,500	-	\$0	\$0 \$0
814 - Amargosa Valley		\$0 \$0	\$0 \$0	-	\$0 \$0	\$0 \$0
815 - Beatty		\$0	\$0 \$0	-	\$0 \$0	
816 - White Pine County	- 9	\$0 \$133,000	\$0 \$133,000		\$0 \$0	\$0 \$0
816 - White Pine County 817 - Searchlight	9			-		
900 - Outside Nevada	-	\$0	\$0 \$015.667	-	\$0	
SOO - OUISIDE NEVADA	3	\$237,000	\$315,667	-	\$0	\$0

Source: Greater Las Vegas Association of REALTORS®

For media inquiries, please call George McCabe, B&P Public Relations, at (702) 325-7358.



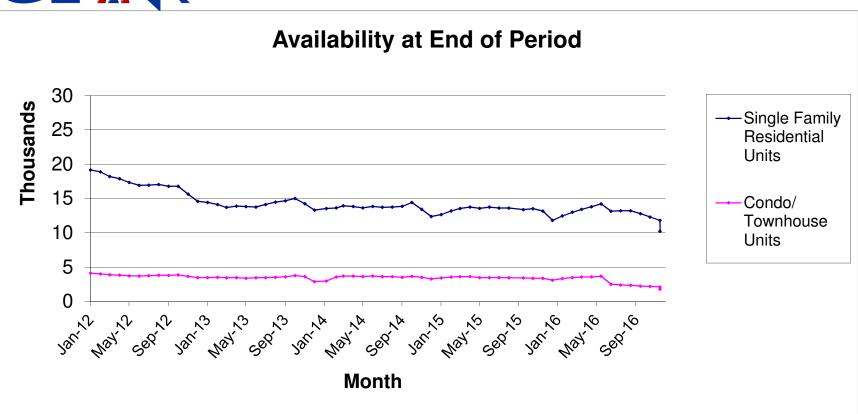




For media inquires, please call George McCabe, B&P Public Relations, at (702) 325-7358.



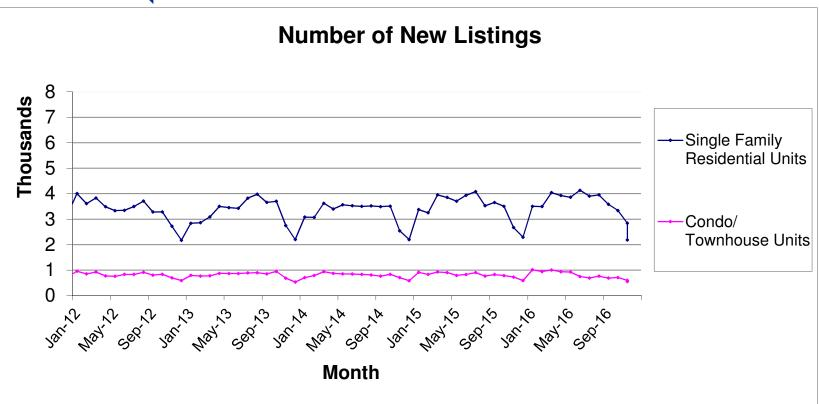




For media inquires, please call George McCabe, B&P Public Relations, at (702) 325-7358.



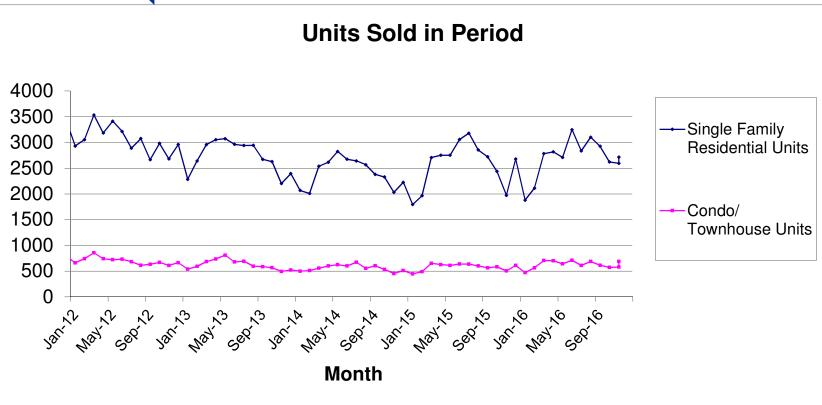




For media inquires, please call George McCabe, B&P Public Relations, at (702) 325-7358.



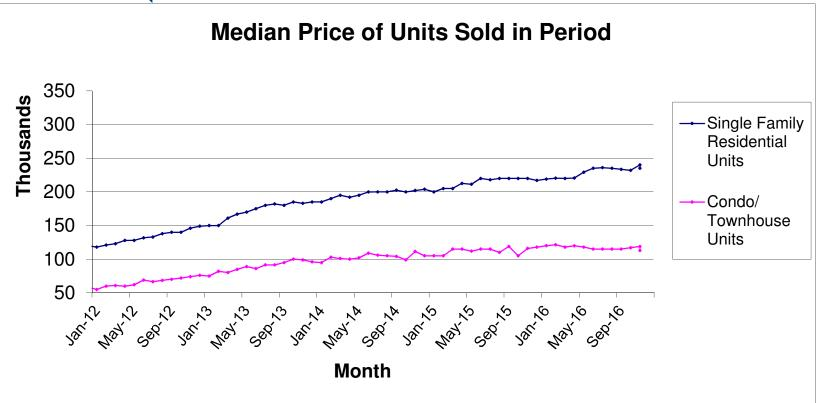




For media inquires, please call George McCabe, B&P Public Relations, at (702) 325-7358.



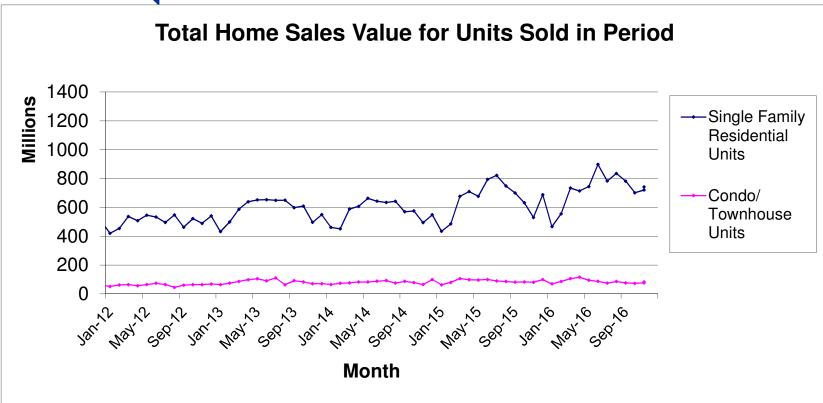




For media inquires, please call George McCabe, B&P Public Relations, at (702) 325-7358.







For media inquires, please call George McCabe, B&P Public Relations, at (702) 325-7358.