

Greater Las Vegas Association of REALTORS® September 2017 Statistics



	Single Family Residential Units				Condo/Townhouse Units				
		0 am 17	Change from	Change from		Can 17	Change from	Change from	
AVAILABILITY AT END OF PERIOD		Sep 17	Aug 17	Sep 16		Sep 17	Aug 17	Sep 16	
# of available units listed		9,682	-5.1%	-24.3%		1,657	-2.7%	-26.1%	
Median list price of available units	\$	299,900	+0.0%	+12.8%		145,000	+0.0%	+23.0%	
Average list price of available units	\$	448,060	+0.1%	+15.1%		169,955	+0.0%	+23.0%	
		Sep 17	Change from	Change from		Sep 17	Change from	Change from	
*AVAILABILITY AT END OF PERIOD			Aug 17	Sep 16		Sep 17	Aug 17	Sep 16	
# of available units listed w/o offers		4,969	-3.6%	-33.1%		680	-0.4%	-41.4%	
Median list price of available units w/o offers	\$	350,000	+0.0%	+16.3%	\$	163,950	+2.5%	+38.9%	
Average list price of available units w/o offers	\$	569,127	-0.5%	+72.5%	\$	189,362	-4.5%	+28.9%	
		Sep 17	Change from	Change from		Sep 17	Change from	Change from	
NEW LISTINGS THIS PERIOD	_		Aug 17	Sep 16		•	Aug 17	Sep 16	
# of new listings		3,267	-13.0%	-8.9%		733	-10.1%	+6.5%	
Median price of new listings Average price of new listings	\$	279,900	+0.1%	+8.5%		145,000	+0.0%	+20.8%	
Average price of new listings	\$	356,635	-3.2%	+8.1%	\$	161,876	-1.4%	+16.9%	
			Change from	Change from	<u> </u>		Change from	Change from	
UNITS SOLD THIS PERIOD		Sep 17	Aug 17	Sep 16		Sep 17	Aug 17	Sep 16	
# of units sold		2,914	-11.3%	-0.4%		657	-9.8%	+7.0%	
Median price of units sold	\$	265,000	+1.9%	+13.5%	\$	140,000	+2.0%	+21.7%	
Average price of units sold	\$	309,150	+4.9%			156,528	+4.4%	+25.6%	
TIME ON MARKET FOR UNITS SOLD THIS PERIOD		Sep 17	Aug 17	Sep 16		Sep 17	Aug 17	Sep 16	
0-30 days		68.3%	68.0%	56.9%		79.8%	78.0%	59.1%	
31-60 days		14.6%	15.3%	19.2%		9.9%	12.4%	18.2%	
61-90 days		6.9%	7.6%	9.5%		5.0%	3.7%	8.5%	
91-120 days		3.8%	4.0%	5.0%		1.7%	2.5%	5.7%	
121+ days		6.4%	5.1%	9.4%		3.7%	3.4%	8.5%	
TOTAL HOME SALES DOLLAR VALUE FOR		Sep 17	Change from	Change from		Sep 17	Change from	Change from	
UNITS SOLD THIS PERIOD			Aug 17	Sep 16			Aug 17	Sep 16	
	\$	900,863,088	-6.9%	+15.2%	\$	102,839,185	-5.8%	+34.4%	

*This category reflects the existing market availability of listings without pending or contingent offers.

Source: Greater Las Vegas Association of REALTORS®

For media inquiries, please call George McCabe, with B&P Public Relations, at (702) 325-7358.

GLVAR



Greater Las Vegas Association of REALTORS® September 2017 Statistics

Sold Units Statistics by Area (see map)

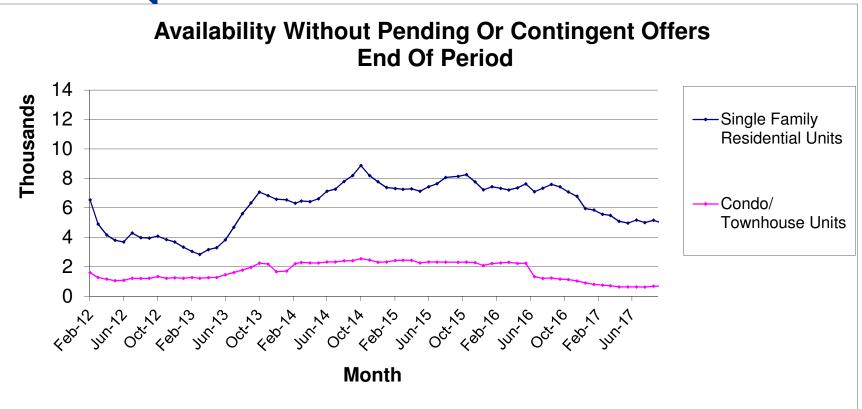
	Single Fa	mily Residentia		Condo/Townhouse Units			
	# of units sold	Median Sold	0	# of units sold	Median Sold	0	
Area		Price	Price		Price	Price	
101 - North	40	\$155,500	\$150,387	2	\$102,500	\$102,500	
102 - North	186	\$264,500	\$292,521	6	\$177,425	\$172,475	
103 - North	294	\$235,000	\$246,877	34	\$147,500	\$144,607	
201 - East	38	\$150,500	\$147,341	12	\$112,500	\$146,200	
202 - East	61	\$162,000	\$172,584	17	\$74,000	\$81,009	
203 - East	57	\$195,000	\$211,729	14	\$89,250	\$97,171	
204 - East	122	\$210,000	\$217,891	28	\$95,000	\$107,186	
301 - South	50	\$205,000	\$232,442	42	\$145,000	\$136,179	
302 - South	68	\$215,000	\$225,718	31	\$190,000	\$188,078	
303 - South	155	\$268,000	\$303,553	27	\$190,000	\$188,078	
401 - North West	26	\$202,500	\$396,462	6	\$83,750	\$80,067	
402 - North West	95	\$195,000	\$200,836	19	\$110,000	\$105,989	
403 - North West	72	\$237,250	\$261,261	72	\$115,950	\$123,742	
404 - North West	155	\$364,000	\$429,077	39	\$235,000	\$235,464	
405 - North West	264	\$275,000	\$313,319	32	\$146,500	\$154,153	
501 - South West	51	\$274,500	\$285,853	30	\$114,000	\$119,894	
502 - South West	139	\$350,000	\$482,417	31	\$151,000	\$175,990	
503 - South West	131	\$320,000	\$353,967	60	\$140,000	\$159,851	
504 - South West	152	\$278,500	\$305,659	24	\$143,600	\$150,675	
505 - South West	160	\$295,500	\$368,810	12	\$210,000	\$209,749	
601 - Henderson	25	\$269,998	\$293,820	16	\$138,075	\$151,297	
602 - Henderson	99	\$292,500	\$317,837	34	\$183,500	\$176,615	
603 - Henderson	50	\$282,000	\$308,045	16	\$224,500		
604 - Henderson	54	\$267,000	\$272,899	2	\$127,500	\$127,500	
605 - Henderson	90	\$266,250	\$310,596	13	\$155,000	\$159,362	
606 - Henderson	193	\$375,000	\$477,572	28	\$232,500	\$273,366	
701 - Boulder City	9	\$290,000	\$308,111	2	\$136,850	\$136,850	
702 - Boulder City	1	\$375,000	\$375,000	2	\$298,750	\$298,750	
800 - Mesquite	3	\$347,239	\$577,413	1	\$133,900	\$133,900	
801 - Muddy River (Moapa, Glendale,							
Logandale, Overton)	5	\$195,000	\$195,240	-	\$0	\$0	
802 - Mt. Charleston/Lee Canyon	1	\$328,500	\$328,500	-	\$0	\$0	
803 - Indian Springs/Cold Creek	2	\$209,500	\$209,500	-	\$0	\$0	
804 - Mountain Springs	-	\$0	\$0	-	\$0	\$0	
805 - Blue Diamond	-	\$0	\$0	-	\$0	\$0	
806 - State Line/Jean/Goodsprings	-	\$0	\$0	-	\$0	\$0	
807 - Sandy Valley	2	\$206,250	\$206,250	-	\$0	\$0	
808 - Laughlin	-	\$0	\$0	4	\$155,995	\$107,748	
809 - Other Clark County	-	\$0	\$0	-	\$0		
810 - Pahrump	44	\$194,500	\$203,662	1	\$85,000	\$85,000	
811 - Nye County	1	\$101,000	\$101,000	-	\$0	\$0	
812 - Lincoln County	1	\$185,000	\$185,000	-	\$0	\$0	
813 - Other Nevada	1	\$165,000	\$165,000	-	\$0	\$0	
814 - Amargosa Valley	-	\$0	\$0	-	\$0	\$0	
815 - Beatty	-	\$0	\$0	-	\$0	\$0	
816 - White Pine County	15	\$72,500	\$135,893	-	\$0		
817 - Searchlight	-	\$0	\$0	-	\$0		
900 - Outside Nevada	1	\$410,000	\$410,000	-	\$0		

Source: Greater Las Vegas Association of REALTORS®

For media inquiries, please call George McCabe, B&P Public Relations, at (702) 325-7358.



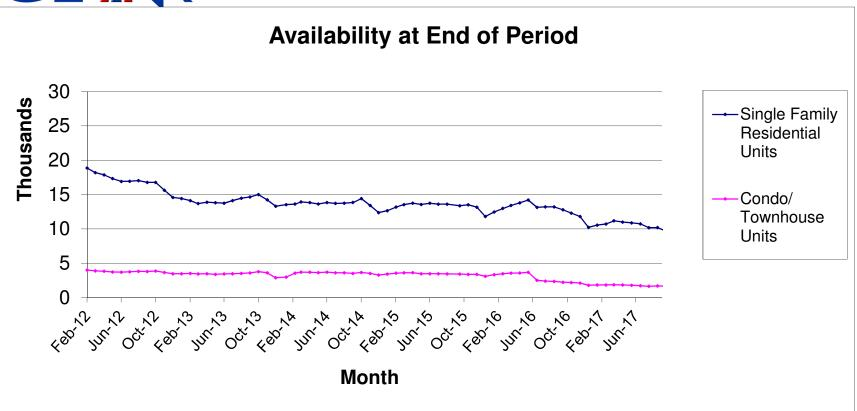




For media inquires, please call George McCabe, B&P Public Relations, at (702) 325-7358.



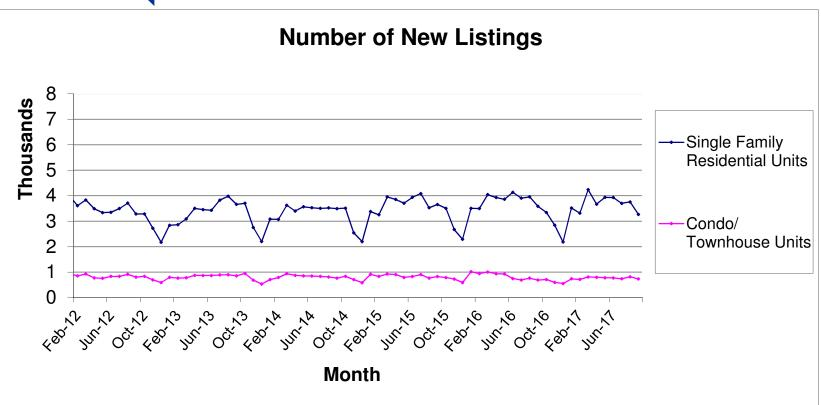




For media inquires, please call George McCabe, B&P Public Relations, at (702) 325-7358.



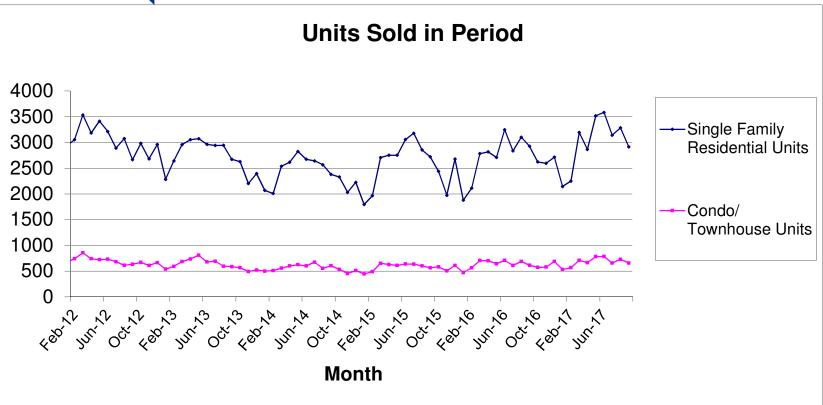




For media inquires, please call George McCabe, B&P Public Relations, at (702) 325-7358.



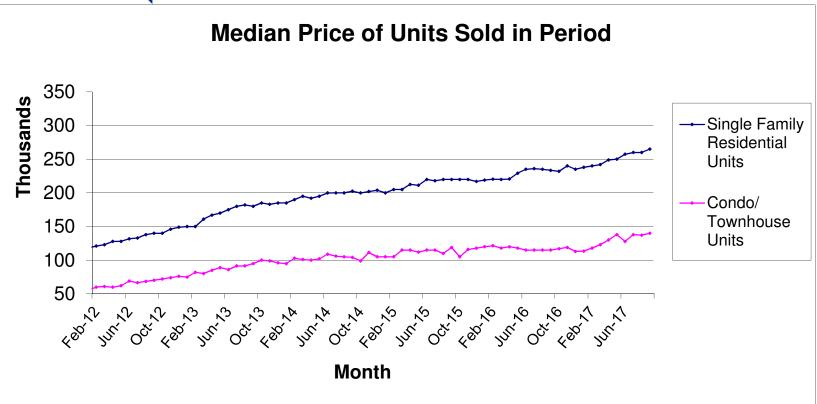




For media inquires, please call George McCabe, B&P Public Relations, at (702) 325-7358.



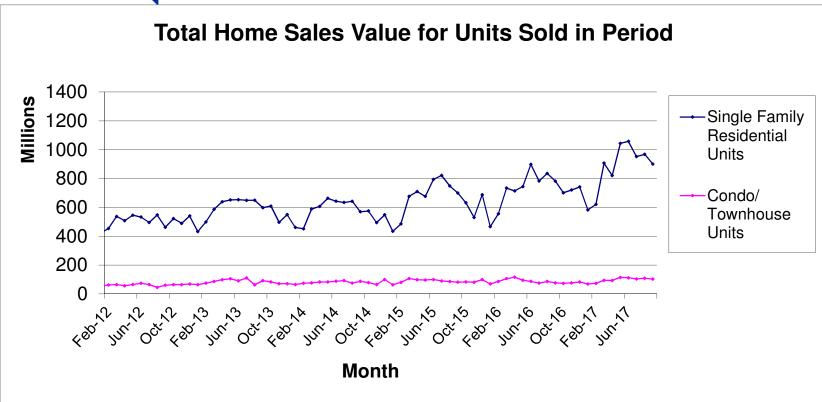




For media inquires, please call George McCabe, B&P Public Relations, at (702) 325-7358.







For media inquires, please call George McCabe, B&P Public Relations, at (702) 325-7358.