

## Greater Las Vegas Association of REALTORS® May 2017 Statistics



	Single Family Residential Units				Condo/Townhouse Units			
	Single Family Residential Office			Colido/Towilliouse Offits				
	May 17	Change from			May 17	Change from	Change from	
AVAILABILITY AT END OF PERIOD	,	Apr 17	May 16		·	Apr 17	May 16	
# of available units listed	10,89				1,797	<mark>-3.1%</mark>	-51.1%	
Median list price of available units	\$ 290,00				135,000	+0.0%	+3.8%	
Average list price of available units	\$ 424,81	3 +1.1%	+11.5%		158,338	+0.8%	-33.4%	
	May 17	Change from			May 17	Change from	Change from	
*AVAILABILITY AT END OF PERIOD	-	Apr 17	May 16		•	Apr 17	May 16	
# of available units listed w/o offers	<mark>4,97</mark>				630	<mark>-1.4%</mark>	-71.8%	
Median list price of available units w/o offers	\$ 359,00				149,990	+0.7%	+7.2%	
Average list price of available units w/o offers	\$ 570,15	7 +1.4%	+20.5%	\$	186,114	+0.0%	-36.8%	
	May 17	Change from			May 17	Change from	Change from	
NEW LISTINGS THIS PERIOD	iviay i /	Apr 17	May 16		IVIAY 17	Apr 17	May 16	
# of new listings	3,93	<del>7</del> +7.3%	+2.0%		779	-2.3%	-16.0%	
Median price of new listings	\$ 270,00				134,990	+0.1%	+3.8%	
Average price of new listings	\$ 344,51	6 +1.0%	+2.4%	\$	148,879	-1.1%	-32.4%	
	May 17	Change from	Change from		May 17	Change from	Change from	
UNITS SOLD THIS PERIOD	May 17	Apr 17	May 16		May 17	Apr 17	May 16	
# of units sold	3,51	7 +22.7%			780	+17.6%	+21.7%	
Median price of units sold	\$ 250,00	0 +0.4%	+9.1%	\$	137,950	+6.1%	+16.9%	
Average price of units sold	\$ 296,77	9 +3.6%	+8.0%	\$	146,501	+4.2%	-1.0%	
TIME ON MARKET FOR UNITS SOLD THIS PERIOD	May 17	Apr 17	May 16		May 17	Apr 17	May 16	
0-30 days	66.0	<mark>%</mark> 62.6%	54.2%		75.9%	75.4%	51.3%	
31-60 days	15.6	% 16.4%			11.4%	11.0%	16.4%	
61-90 days	7.1				7.1%	5.7%	13.1%	
91-120 days	3.9				1.5%	2.3%	7.2%	
121+ days	7.4	% 9.2%	12.6%		4.1%	5.6%	12.0%	
		·						
TOTAL HOME SALES DOLLAR VALUE FOR	M 4.7	Change from	Change from	May 17	Maria	Change from	Change from	
UNITS SOLD THIS PERIOD	May 17	Apr 17	May 16		Apr 17	May 16		
	\$ 1,043,771,59			\$ 1	114,270,663	+22.6%	+20.5%	

<sup>\*</sup>This category reflects the existing market availability of listings without pending or contingent offers.

Source: Greater Las Vegas Association of REALTORS®

For media inquiries, please call George McCabe, with B&P Public Relations, at (702) 325-7358.





## **Greater Las Vegas Association of REALTORS® May 2017 Statistics**

Sold Units Statistics by Area (see map)

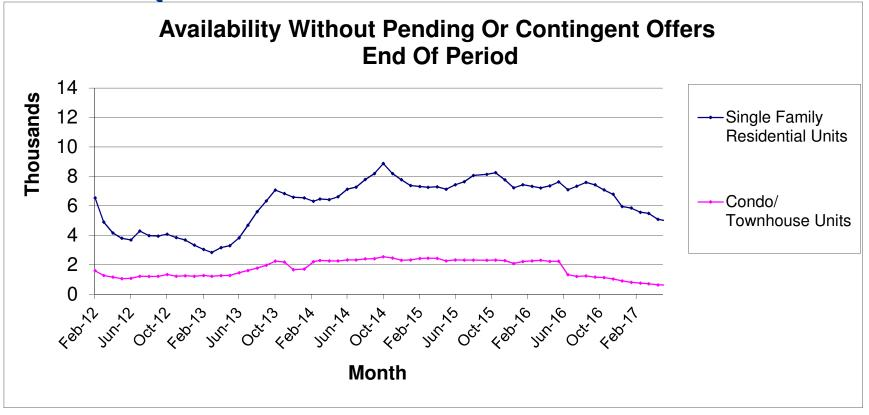
	Single Fa	Single Family Residential Units			Condo/Townhouse Units			
	# of units sold		Average Sold	# of units sold		Average Sold		
Area	# Of drills sold	Price	Price	# Of drifts sold	Price	Price		
101 - North	47	\$144,900		1	\$24,000			
102 - North	195	\$285,000		9	\$173,000			
103 - North	385	\$227,000	\$235,946	29	\$150,000	\$148,702		
201 - East	69	\$125,000	\$123,173	3	\$140,000	\$170,000		
202 - East	57	\$162,500	\$160,273	32	\$60,750	\$61,650		
203 - East	86	\$186,250	\$210,773	12	\$87,450	\$94,200		
204 - East	155	\$185,000	\$194,912	32	\$98,450	\$106,592		
301 - South	77	\$180,000	\$192,894	50	\$136,000			
302 - South	79	\$224,999	\$263,400	41	\$95,000	\$96,677		
303 - South	189	\$248,000	\$265,387	43	\$162,000	\$165,145		
401 - North West	29	\$171,000	\$216,629	8	\$70,950			
402 - North West	94	\$185,500	\$194,097	39	\$95,000			
403 - North West	96	\$231,500	\$257,704	60	\$115,000	\$117,530		
404 - North West	165	\$350,000	\$437,459	52	\$232,000			
405 - North West	275	\$262,000	\$297,548	31	\$150,000			
501 - South West	57	\$220,000	\$239,871	29	\$95,000	\$106,186		
502 - South West	163	\$340,000	\$577,208	42	\$155,650	\$170,373		
503 - South West	162	\$284,500	\$342,843	92	\$139,900			
504 - South West	198	\$244,000	\$276,773	24	\$137,000	\$143,604		
505 - South West	199	\$284,203	\$346,985	13	\$189,000	\$203,685		
601 - Henderson	38	\$244,000	\$289,147	16	\$175,950			
602 - Henderson	106	\$288,600		30	\$161,000	\$160,016		
603 - Henderson	56	\$284,233	\$352,204	5	\$190,000	\$182,780		
604 - Henderson	61	\$249,500	\$263,235	6	\$160,500	\$142,650		
605 - Henderson	86	\$267,500	\$279,490	21	\$152,310			
606 - Henderson	272	\$355,000	\$408,967	43	\$240,000	\$245,962		
701 - Boulder City	25	\$269,000	\$272,171	5	\$167,000	\$154,980		
701 - Boulder City 702 - Boulder City		\$439,000	\$384,667	5	\$267,500			
	3	\$439,000	\$163,500					
800 - Mesquite 801 - Muddy River (Moapa, Glendale,	2	\$163,500	\$163,500	-	\$0	\$0		
		0040 500	<b>#045.050</b>		40	Φ0		
Logandale, Overton)	8	\$212,500	\$215,850	-	\$0			
802 - Mt. Charleston/Lee Canyon	1	\$285,000		1	\$220,000			
803 - Indian Springs/Cold Creek	1	\$315,000	\$315,000	-	\$0			
804 - Mountain Springs	-	\$0	\$0	-	\$0	\$0		
805 - Blue Diamond	-	\$0	\$0	-	\$0			
806 - State Line/Jean/Goodsprings	-	\$0	\$0	-	\$0	\$0		
807 - Sandy Valley	-	\$0	\$0	-	\$0			
808 - Laughlin	-	\$0	\$0	2	\$64,500			
809 - Other Clark County	-	\$0	\$0	-	\$0	\$0		
810 - Pahrump	68	\$198,000		3	\$64,900			
811 - Nye County	-	\$0	\$0	-	\$0	\$0		
812 - Lincoln County	1	\$88,000	\$88,000	-	\$0			
813 - Other Nevada	_	\$0	\$0	-	\$0	\$0		
814 - Amargosa Valley	1	\$224,000	\$224,000	1	\$0			
815 - Beatty	-	\$0	\$0	=	\$0	\$0		
816 - White Pine County	7	\$90,000	\$97,357	-	\$0	\$0		
817 - Searchlight	-	\$0	\$0	-	\$0			
900 - Outside Nevada	3	\$452,288	\$500,763	1	\$66,000			

Source: Greater Las Vegas Association of REALTORS®

For media inquiries, please call George McCabe, B&P Public Relations, at (702) 325-7358.



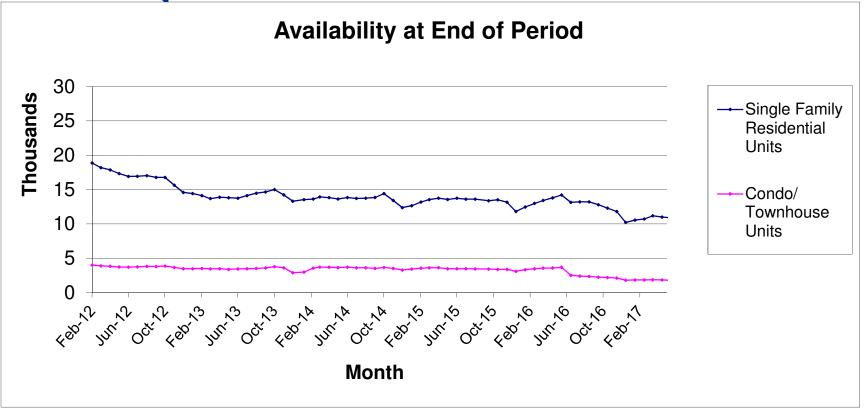




For media inquires, please call George McCabe, B&P Public Relations, at (702) 325-7358.







For media inquires, please call George McCabe, B&P Public Relations, at (702) 325-7358.



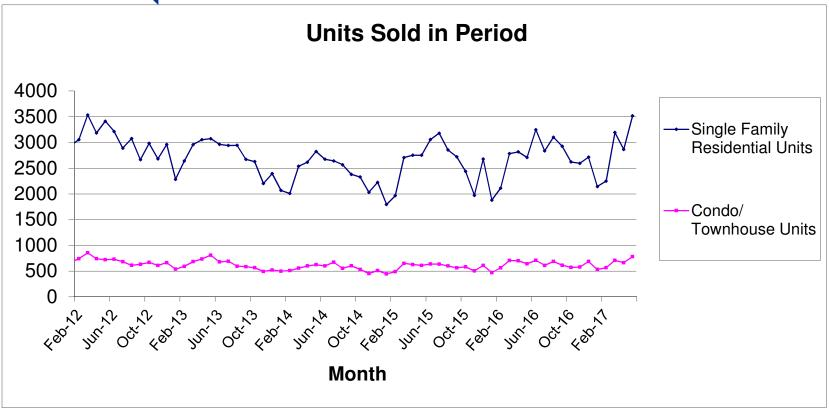




For media inquires, please call George McCabe, B&P Public Relations, at (702) 325-7358.



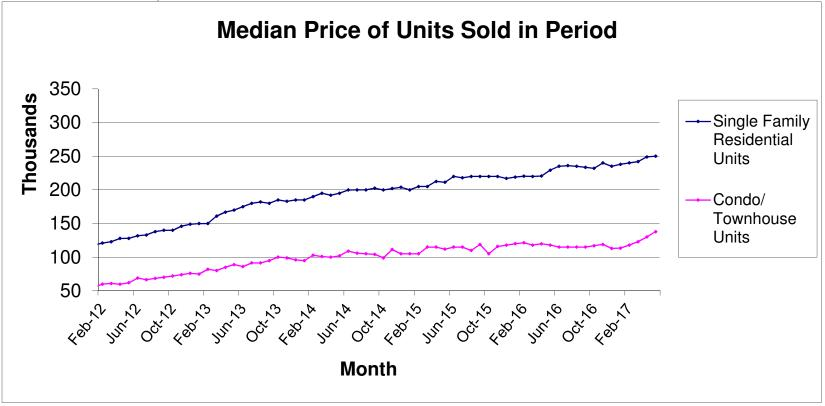




For media inquires, please call George McCabe, B&P Public Relations, at (702) 325-7358.



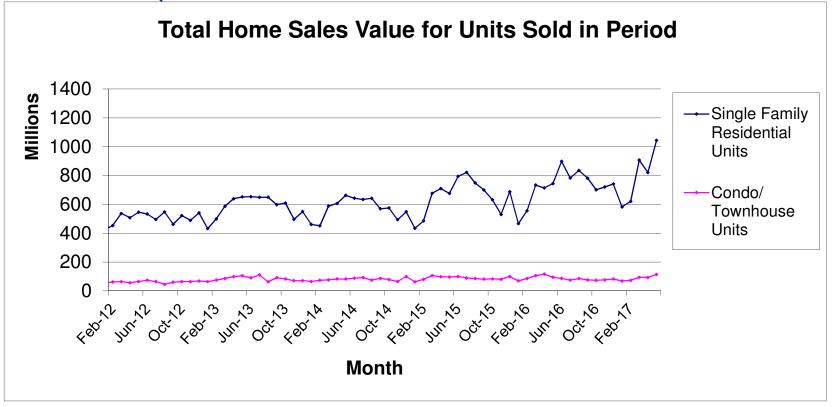




For media inquires, please call George McCabe, B&P Public Relations, at (702) 325-7358.







For media inquires, please call George McCabe, B&P Public Relations, at (702) 325-7358.