

Greater Las Vegas Association of REALTORS® March 2017 Statistics



		Single Family Residential Units				Condo/Townhouse Units			
AVAILABILITY AT END OF PERIOD		Mar 17	Feb 17	Change from Mar 16		Mar 17	Change from Feb 17	Change from Mar 16	
# of available units listed		<mark>11,185</mark>	+4.3%	-16.7%		1,871	+1.5%		
Median list price of available units	\$	284,540	+2.0%	+13.8%		133,000	+6.4%	+2.7%	
Average list price of available units	\$	414,608	+1.5%	+11.0%		154,085	+4.6%	-34.9%	
*AVAILABILITY AT END OF PERIOD		Mar 17	Feb 17	Change from Mar 16		Mar 17	Change from Feb 17	Change from Mar 16	
# of available units listed w/o offers	_	<mark>5,488</mark>	-1.4%	-23.9%		715	-5.7%	-69.0%	
Median list price of available units w/o offers	\$	343,000	+4.0%		\$	145,000	+7.4%		
Average list price of available units w/o offers	\$	545,230	+4.2%	+15.9%	\$	178,670	+6.4%	-37.8%	
NEW LISTINGS THIS PERIOD		Mar 17	Change from Feb 17	Change from Mar 16		Mar 17	Change from Feb 17	Change from Mar 16	
# of new listings		<mark>4,237</mark>	+27.9%	+4.9%		810	+13.8%	-19.3%	
Median price of new listings	\$	272,500	+2.0%	+6.9%	\$	138,450	+6.6%	+3.4%	
Average price of new listings	\$	360,496	+1.3%	+9.2%	\$	151,830	+4.2%	-22.5%	
UNITS SOLD THIS PERIOD		Mar 17	Change from Feb 17	Change from Mar 16		Mar 17	Change from Feb 17	Change from Mar 16	
# of units sold		3,195	+42.1%	+14.8%		708	+25.1%	+0.4%	
Median price of units sold	\$	242,000	+0.8%	+10.0%	\$	122,950	+4.2%	+4.2%	
Average price of units sold	\$	283,934	+2.8%			133,308	+2.8%	-11.6%	
TIME ON MARKET FOR UNITS SOLD THIS PERIOD		Mar 17	Feb 17	Mar 16		Mar 17	Feb 16	Mar 16	
0-30 days		<mark>59.7%</mark>	52.0%	<mark>49.0</mark> %		68.9%	60.6%	47.0%	
31-60 days		16.2%	17.6%	16.5%		12.3%	15.9%	17.9%	
61-90 days		8.5%	11.9%	10.4%		7.2%	8.8%	10.5%	
91-120 days		5.8%	7.0%	8.0%		4.1%	4.4%		
121+ days		9.8%	11.5%	16.2%		7.5%	10.2%	16.3%	
TOTAL HOME SALES DOLLAR VALUE FOR UNITS SOLD THIS PERIOD		Mar 17	Feb 17	Change from Mar 16		Mar 17	Change from Feb 17	Change from Mar 16	
	\$	907,169,144	+46.1%	+23.7%	\$	94,382,083	+28.6%	-11.2%	

*This category reflects the existing market availability of listings without pending or contingent offers.

Source: Greater Las Vegas Association of REALTORS®

For media inquiries, please call George McCabe, with B&P Public Relations, at (702) 325-7358.

GLVAR



Greater Las Vegas Association of REALTORS® March 2017 Statistics

Sold Units Statistics by Area (see map)

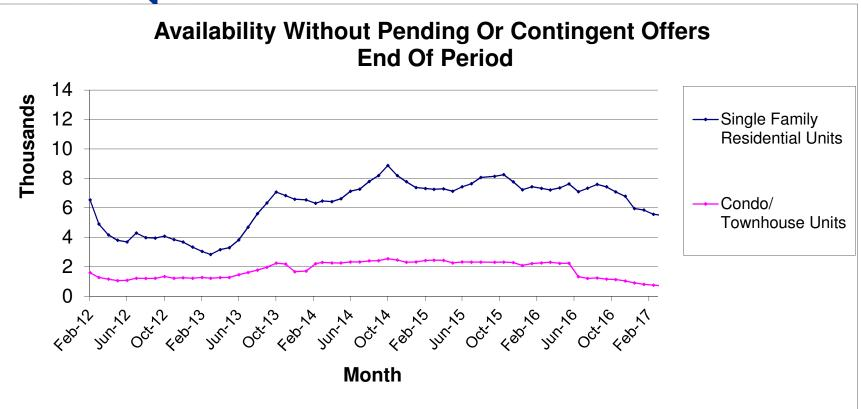
	Single Fa	mily Residentia		Condo/Townhouse Units		
	# of units sold	Median Sold	0	# of units sold	Median Sold	0
Area	# 01 011113 3010	Price	Price		Price	Price
101 - North	39	\$140,300		3	\$94,000	\$94,300
102 - North	212	\$250,000		12	\$141,250	
103 - North	332	\$220,000	\$226,609	27	\$135,000	\$134,180
201 - East	43	\$123,950	\$121,030	4	\$147,500	\$151,975
202 - East	52	\$146,500	\$144,873	29	\$59,000	\$60,798
203 - East	83	\$180,000	\$206,494	16	\$75,900	\$60,798
204 - East	130	\$189,500	\$188,545	22	\$96,000	\$102,589
301 - South	65	\$169,995	\$185,855	39	\$109,900	\$115,067
302 - South	78	\$203,500	\$210,991	38	\$80,748	\$85,609
303 - South	154	\$249,750	\$265,358	32	\$127,500	\$141,529
401 - North West	24	\$199,950	\$277,711	6	\$74,000	\$70,208
402 - North West	122	\$175,000	\$186,557	31	\$85,000	\$92,608
403 - North West	73	\$220,000	\$244,830	73	\$106,900	\$107,553
404 - North West	152	\$327,000	\$416,741	37	\$225,000	\$231,043
405 - North West	238	\$250,000	\$286,133	31	\$132,000	\$142,477
501 - South West	57	\$253,500	\$285,000	27	\$101,000	
502 - South West	153	\$338,000	\$521,514	40	\$119,495	\$151,361
503 - South West	140	\$283,500	\$306,145	85	\$105,000	\$127,823
504 - South West	205	\$250,000	\$272,840	26	\$129,750	\$136,335
505 - South West	202	\$270,000	\$314,665	11	\$185,100	\$191,509
601 - Henderson	48	\$231,125	\$310,974	21	\$165,000	\$158,976
602 - Henderson	108	\$282,000	\$306,199	34	\$167,250	\$166,076
603 - Henderson	51	\$289,990	\$293,435	9	\$114,000	\$174,394
604 - Henderson	46	\$229,500	\$267,529	-	\$0	\$0
605 - Henderson	78	\$249,000	\$278,464	10	\$160,500	\$161,180
606 - Henderson	216	\$359,950	\$405,891	38	\$212,500	\$201,264
701 - Boulder City	16	\$267,500	\$318,419	1	\$99,000	\$99,000
702 - Boulder City	4	\$384,950	\$396,725	3	\$180,000	\$212,300
800 - Mesquite	4	\$245,650	\$296,200	2	\$149,450	\$149,450
801 - Muddy River (Moapa, Glendale,		φ240,000	\$200,200	£	ψ1+0,+00	ψ1+0,+00
Logandale, Overton)	7	\$246,000	\$249,343	_	\$0	\$0
802 - Mt. Charleston/Lee Canyon	1	\$375,000	\$375,000	-	\$0	\$0
803 - Indian Springs/Cold Creek	2	\$141,500	\$141,500	-	\$0	\$0
804 - Mountain Springs		\$0	\$0	-	\$0	
805 - Blue Diamond	-	\$0	\$0 \$0	-	\$0 \$0	\$0
806 - State Line/Jean/Goodsprings	-	\$0	\$0 \$0	-	\$0 \$0	\$0 \$0
807 - Sandy Valley	2	\$158,500	\$158,500	-	\$0	\$0
808 - Laughlin	1	\$182,000	\$182,000	1	\$74,900	₄₀ \$74,900
809 - Other Clark County	1	\$122,564	\$122,564	-	\$0	\$74,900
810 - Pahrump	47	\$122,304	\$183,178	-	\$0 \$0	\$0
811 - Nye County	2	\$49,288	\$49,288	-	\$0 \$0	\$0
812 - Lincoln County		\$49,288		-	\$0 \$0	\$0 \$0
812 - Lincoll County 813 - Other Nevada	-	\$0	\$0 \$0	-	\$0 \$0	\$0 \$0
814 - Amargosa Valley		\$0 \$0	\$0 \$0	-	\$0 \$0	\$0 \$0
815 - Beatty		\$0	\$0 \$0	-	\$0 \$0	
816 - White Pine County	- 9	\$0 \$125,000			\$0 \$0	\$0 \$0
816 - White Pine County 817 - Searchlight	9			-		
	-	\$0	\$0	-	\$0	
900 - Outside Nevada	-	\$0	\$0	-	\$0	\$0

Source: Greater Las Vegas Association of REALTORS®

For media inquiries, please call George McCabe, B&P Public Relations, at (702) 325-7358.



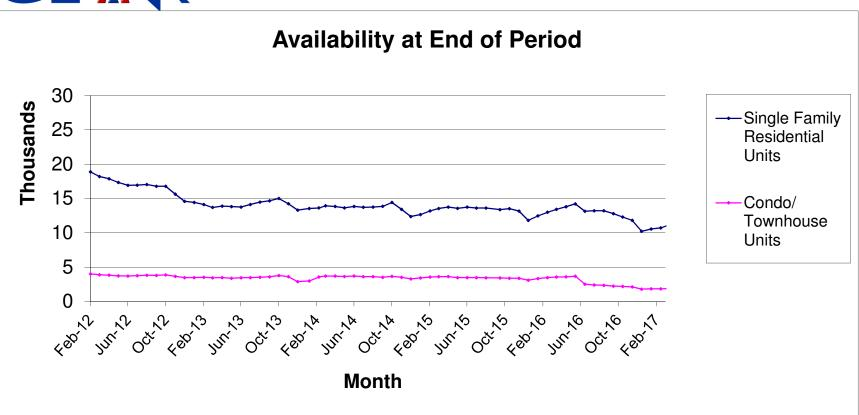




For media inquires, please call George McCabe, B&P Public Relations, at (702) 325-7358.



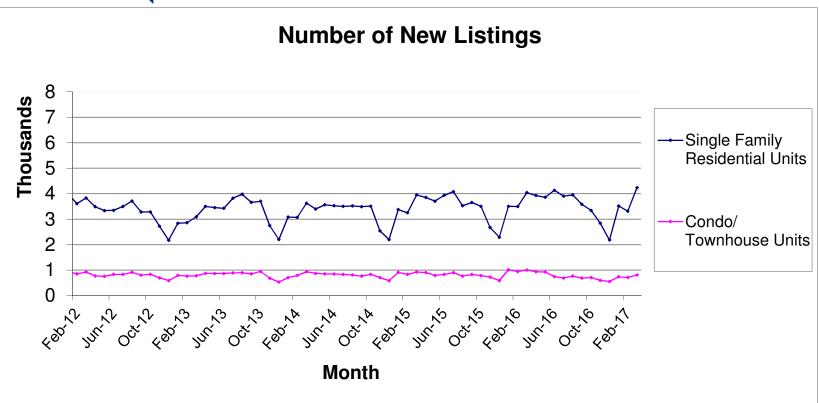




For media inquires, please call George McCabe, B&P Public Relations, at (702) 325-7358.







For media inquires, please call George McCabe, B&P Public Relations, at (702) 325-7358.



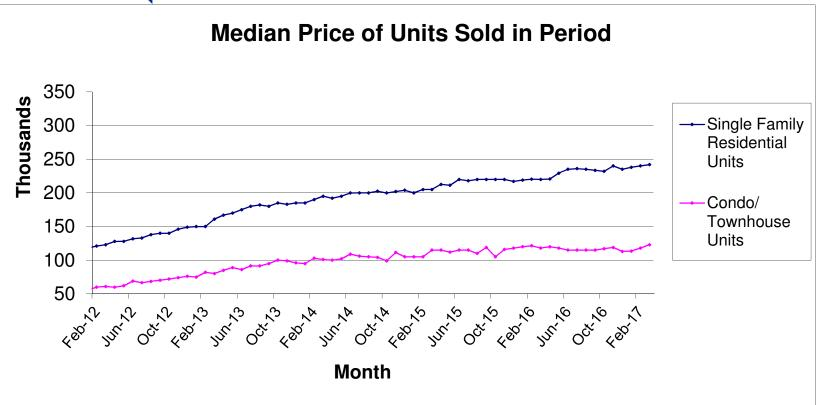




For media inquires, please call George McCabe, B&P Public Relations, at (702) 325-7358.



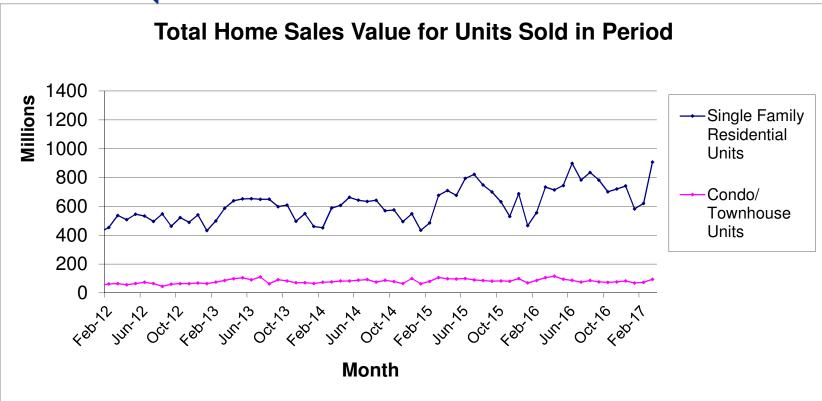




For media inquires, please call George McCabe, B&P Public Relations, at (702) 325-7358.







For media inquires, please call George McCabe, B&P Public Relations, at (702) 325-7358.